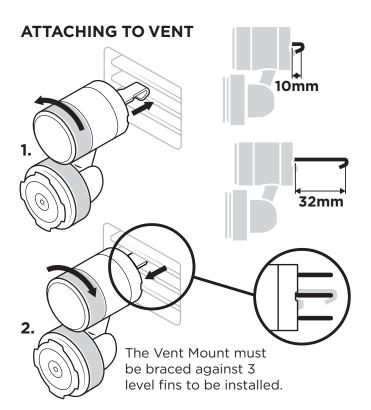


# MOUNT CAR VENT MOUNT

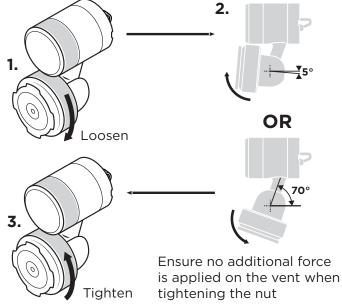


**3.** Please ensure the back of the mount is not interacting with the vent housing (shown in grey).

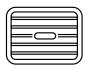


Ensure the mount doesn't interfere with essential vehicle operation (steering, braking, airbags etc).

### ADJUST ANGLE (OPTIONAL)



#### **COMPATIBLE VENTS**









#### **INCOMPATIBLE VENTS**

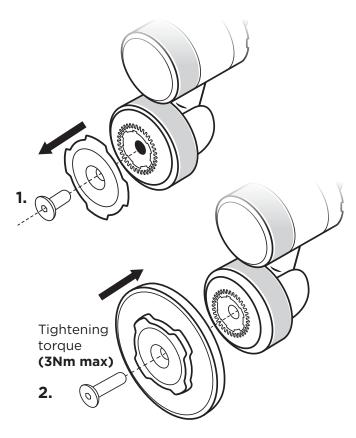








## REPLACING TOP CAP WITH A 360™ COMPATIBLE HEAD



Ensure no additional force is applied on the vent when tightening the screw

