#### PRODUCT INFO

# ORTLIES (WATERPROOF)

#### **VARIO**

Waterproof backpack-pannier hybrid



Roll dosure with metal hook

Hook for switching between backpack and bike bag

Reversible front pocket

Zippered outer pocket (not waterproof)

Side mesh pocket















Loop for fixing the reversible front pocket

Release handle for mounting and releasing the QL2.1 system
Automatically locking QL2.1 hooks with 16 mm diameter

Reflectors (on both sides)

Second additional loop for fixing the hook when the load is low

Slidable and rotatable hook (15° steps) with anti-scratch function Hook rail made of two-component synthetic with anti-scratch function

Edgeprotector



Application as a backpack

height cm/in	width cm/in.	depth cm/in.	vol. L/cu.in.	weight g/oz.	maximum load kg/ lbs
47/18.5	31/12.2	22/8.7	26/1.587	1550/54.7	9/19.8

ORTLIEBSport art ikel GmbH · Rainstrasse 6 · 91560 · Heilsbronn, Germany · T+49 9872 800-0 · F +49 9872 800-266 · E info@ortlieb.com · www.ortlieb.com

#### **SPECIFICATIONS:**

- + Waterproof backpack with roll closure and Quick-Lock2.1 mounting system
- + Use as bike bag or backpack
- + Quick, intuitive conversion between functions using a reversible pocket flap
- + Complete flap coverage of QL system or shoulder straps
- + Quick-Lock2.1 mounting system for racks up to 16 mm tube diameter
- + Reducersfor tube diameters 8, 10 and 12 mm with anti-scratch function to protect the racks surface
- + The QL2.1 system offers tool free adjustment
- + Twohook fixing locations to adjust the bags roll closure based on the load size
- + Tearand abrasion resistant nylon fabric
- + Comfortable carrying system
- + Zippered outer pocket in the flap (not waterproof)
- + Side mesh outer pocket
- + Improved closure size and access when compared to previous Vario design
- + Inside pocket with laptop compartment (36 x 24,5 x 2,5 cm)
- + Carry handle
- + Sternum strap
- + 3M Scotchlite reflectors

Contents: Waterproof backpack-pannier hybrid with QL2.1 mounting



#### PRODUCT INFO



#### **VARIO**

Waterproof backpack-pannier hybrid

Quick, intuitive conversion between functions using a reversible pocket flap:



#### Optional accessory:

Anti-Theft-Device(E124), QL2.1 hook 18 mm (E211) & 20 mm (E193)

#### Attention:

Maximumload per pannier is 9kg/20 lbs. Werecommendweighing each loaded pannier to confirm that the maximumallowance of the pannier fixation is not exceeded. This practice is advised for both rear and front panniers. CAUTION: The maximum weight capacity of every carrier model is different. Please observe the maximum weight allowance of the carrier fitted to your bicycle. Note: Sometimes the maximum capacity of the panniers fixing system can exceed the maximum capacity of the carrier. DONOT exceed the maximum capacity of the carrier! Note, that the use of panniers will significantly influence the handling properties of your bicycle.

#### Attention:

As abrasion cannot be ruled out, we recommend that all points where the mounting system contacts the bicycle rack or frame be protected by scratch protection film.

#### Note:

In order to meet standard IP64 (6=dustproof, 4=protected against splash water coming from all directions) the roll closure must be rolled at least 3-4 times.


BUILT TO ENDURE. WATERPROOF. MADE IN GERMANY.

## VARIO 26L QL2.1 VARIO 20L QL2.1

- MONTAGEANWEISUNG
- GB ASSEMBLY INSTRUCTIONS
- FR INSTRUCTIONS DE MONTAGE
- IT ISTRUZIONI DI MONTAGGIO
- MONTAGE HANDLEIDING
- DK MONTERINGSVEJLEDNING
- **ES** INSTRUCCIONES DE MONTAJE
- SE MONTERINGSANVISNING
- MONTERINGSANVISNING
  FL ASENNUSOHJEET
- PL INSTRUKCJA MONTAZU
- IP 装着方法







ORTLIEB (WATERPROOF



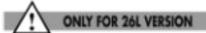








20L















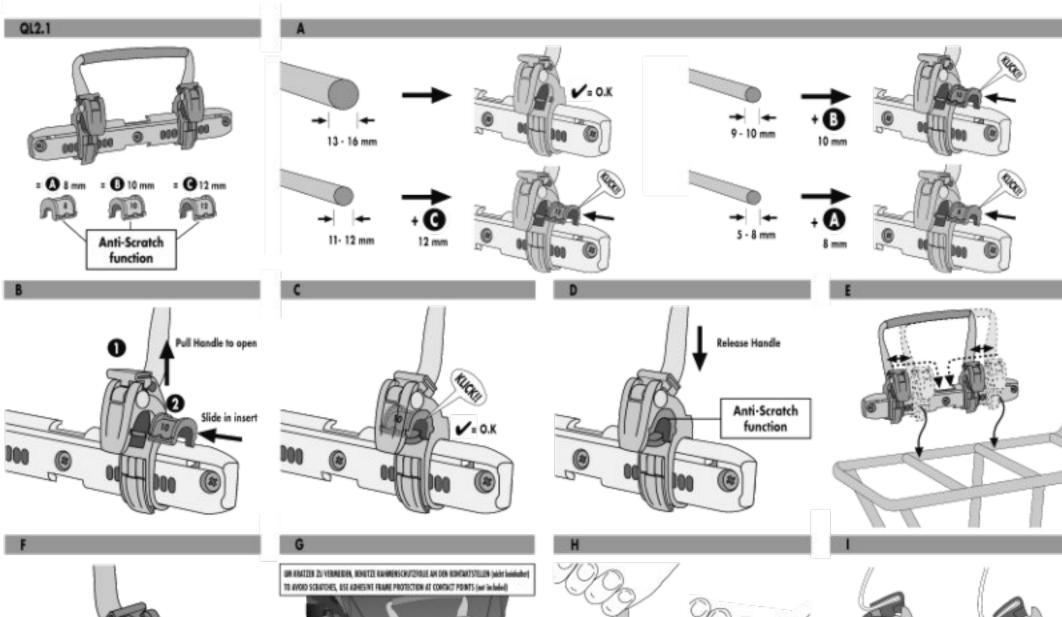


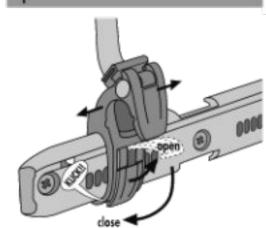


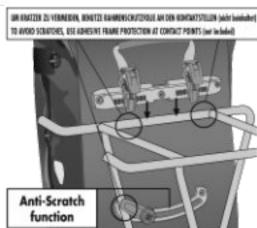


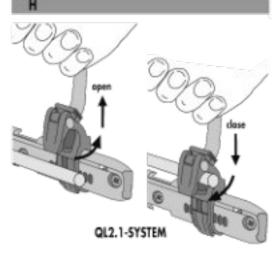


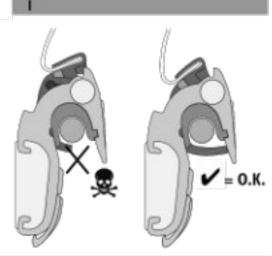


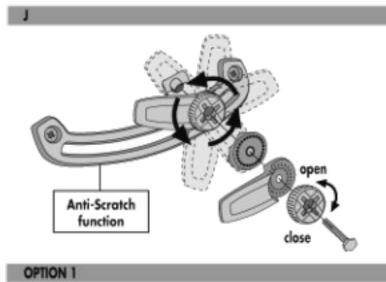






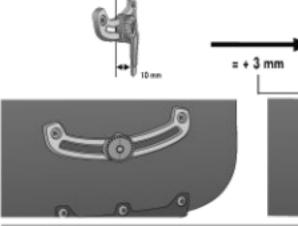


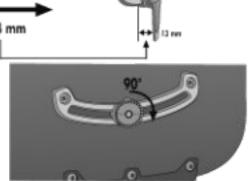


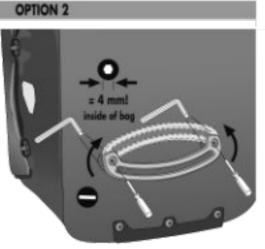








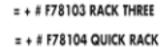








### ACCESSORIES



= + # F78105 QUICK RACK LIGHT



= + # E211 QL2.1 MOUNTING HOOKS (18 mm) AND ADJUSTABLE HANDLE



= + # E193 QL2.1 MOUNTING HOOKS (20 mm) AND ADJUSTABLE HANDLE

